
Stitch'n Times



Santa Rosa Quilt Guild

P.O. Box 9251, Santa Rosa, CA 95405 July ~ August, 2014 • Vol. 38 • No. 8

President's Message



When last year I was asked President to be
I said "all right" in my naiveté
I can do this I said, I'll do my best
When I said yes, they ended their quest
Commitees, and meetings, and emails galore
Little did I know what I was in for
But with friends behind me saying, "I've got your back"
They would make up for knowledge in the things I lack
I'm happy to help out our quilt guild
To be the best it can be
Santa Rosa Quilt Guild or SRQG

Thank you for all the support I have received. It truly takes a village. To all the guild members, wishing you a wonderful summer and many happy hours of carefree quilting.

Vicki Pavid

Programs & Workshops


HARRIET HARGRAVE

PROGRAM THURSDAY, JULY 17, 2014 ~ "HARRIET'S FAVORITES - TRUNK SHOW WITH Q & A" WORKSHOP FRIDAY, JULY 18, 2014 ~ "LEMOYNE STARS - BASIC EIGHT POINTED STARS"

Harriet Hargrave of Wheat Ridge, CO will be our July speaker. Harriet is a renowned teacher and author of *The Quilter's Academy* series of books and *Heirloom Machine Quilting*. She is known as the "Fairy Godmother of Machine Quilting."

Limited seats available in Workshop!









Joanie Bellinghausen & Genelle Voorhees

August Program

LINDA TELLESBO

PROGRAM AUGUST 21~ "REACHING BEYOND FOUNDATION PIECING"

WORKSHOP AUGUST 22~

Workshop August 22~
"Cactus Flower Table Runner"



Linda Tellesbo is a Judy Niemeyer Quilting Certified Instructor originally from Washington's Skagit Valley. She became certified in 2010, and is currently certified to teach 77 of Judy Niemeyer's patterns!

Not only have her customer's quilts won awards, but Linda has had numerous quilts of her own win pres-

tigious awards in almost every major quilt show event in the Pacific Northwest Region. These events include the Association of Pacific Northwest Quilter's Quiltfest, Quilters Anonymous, Block Party, and the Busy Bees shows. In 2010, she received the honor of being selected as the Featured Artist for the Quilter's Anonymous



show! Congratulations, Linda! In 2008, her quilts were also showcased at the LaConner Quilt Museum, where she was the featured artist. Linda will have over 70 quilts in her trunk show!

In the workshop, you will learn the basics of Foundation Paper Piecing, including Judy Niemeyer's technique for curved piecing. The pattern, Cactus Flower Table Runner, includes papers to complete three table runners!!

Joanie Bellinghausen & Genelle Voorhees



Community Quilts

Thank you to all who participate in our guild's important outreach project! Because of your generous gifts of time, fabric, and creativity, to date this year we have donated 650 beautiful guilts to deserving community members.

July 31st Fifth Thursday Retreat

9:00 – 3:00 pm at Luther Burbank Art & Garden Center, 2050 Yulupa Ave. (south of Hoen Ave.)

This will be a relaxed day. You may work on your own

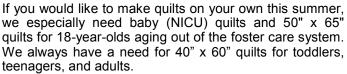
projects and/or donation quilts. Bring your lunch if you'd like and enjoy visiting with other members. Come and go as you please.

We will have quilts to work on in various phases of completion.

If you'd like to quilt, bring your machine with a walking foot or free-motion foot.

Hand-sewers please bring

your favorite scissors, needles, and thimble.



Please refer to the size chart below for more details.



Pam Beebe & Anne Dondero

COMMUNITY QUILT SIZES

If you are making donation quilts on your own, these are the approximate sizes most needed:

Community Quilt Sizes

40" x 60" Our big- gest need	Please use <u>bright colors</u> for young children or fabrics that will <u>appeal to teenagers</u> .	
32" x 40" Baby Quilts	For Sutter & Memorial Hospital NI- CUs, Public Health nursing & teen moms. We provide kits for making the tops, or use your own fabrics	
50" x 65"	For 18 year olds aging out of the Foster Care System	
40" x 60"	Lap quilts for adults. Given to Secret Santa, deserving seniors in local convalescent hospitals & others.	
Doll Quilts	For little girls and boys. We collect these all year and donate during the holidays.	

Thank you to all who are involved with this important outreach project!

Focus on Affiliates

Gari Jones Quilty Pleaures Studio

I am a 5th generation Santa Rosa gal and have been sewing since my teens. I started quilting 12 years ago and will never stop because I love the energy of a group of talented quilters.

I came out of retirement from the Sacramento Fire Department to work on a dream job that has been in the back of my mind for years. I decided to open a longarm quilting studio two years ago. I took advantage of a local business course for entrepreneurs and by the end of the course I had my studio under construction. I did an extensive amount of research during my business course and found that most longarm quilters in this area were "self taught." I didn't want to be self taught; I wanted a good solid education that would help me start strong with my new company. Mentor Barbara Youngblood agreed with the idea and before I knew it I was registered at MQX Quilt Festival in Portland, Oregon. I took every class I could from dawn to dusk. As a result I have learned from some of the country's best longarm professionals such as Linda Taylor, Irena Bluhm, Claudia Pfeil, Jerry Granata! I then returned to California and continued my education with Master Longarmer Laura Lee Fritz. Later, Marion Drain of Cuddle Time quilts taught me how to work with difficult quilts and stencils.

Six months after all of this training and education I realized I needed a computerized longarm if I was going to work full time with a serious back injury, and that was the single best decision I have made! I continue to take classes and private lessons in an attempt to master my Gammill with a Statler Stitcher. Currently Deb Covington, a Gammill beta tester and instructor mentors me with the computerized aspect and am excited to join with her in a international Statler Stitcher Retreat with T.J. Speiser and Georgia Stull! This will be the best of the best as far as instruction goes and I am very excited!

I have a fun studio in Geyserville called Quilty Pleasures. It is where I do my longarm quilting and have groups for quilting projects. By the time you read this I will be celebrating my 8th month anniversary! With SRQG's support I have kept very busy and have made many, many, new friends!

Do take the beautiful drive to Geyserville to come say "Hi"!

Block of the Month

After taking a break from paper piecing last month, we return with "Wonky Star."

You will piece four very different sections together, and experience aligning pieces so that they all meet on point.

Here's hoping that Wonky Star is as easy to put together as it first appears!

Jim Jensen & Marlene Sullivan





Library News

The following is a list of the books that came into our possession since our last newsletter. For images of the covers and more detailed descriptions of the items, just click on LIBRARY on our website www.santarosaguiltguild.org Linda Hooper has written easy-to-understand directions about how to utilize the library site. To locate her instructions, click on the underlined "here" in the second paragraph at the top of the library page. Let me know if you would like guidance with the site and we'll sit down at the Library's laptop computer after a meeting. A hint: if you are looking for an author, remember to type in the last name first, and if you are searching for a book title, type in the first "important" word leaving the a, an, and the's 'til the end.

THE QUILTER'S APPLIQUE WORKSHOP – TIME-LESS TECHNIQUES FOR MODERN DESIGNS by Kevin Kosbab (requested by Judy Dieter)

ANOTHER SEASON OF BEAUTIFUL BLOOMS by Susan Taylor Propst

KAREN KAY BUCKLEY'S BORDER DESIGN WORKSHOP by Karen Kay Buckley (DVD requested by Vicki David)

SIMPLE GRACES by Kim Diehl

WILD BLOOMS & COLORFUL CREATURES by Wendy Williams

MORE ADVENTURES WITH LEADERS AND ENDERS by Bonnie K. Hunter

DYNAMIC QUILTS WITH EASY CURVES by Karla Alexander

CRITTER HALLOWEEN by Brandywine Design

A CRITTER CHRISTMAS by Brandywine Design

QUILTMAKER'S 100 BLOCKS, VOLUME 9 by Quilt-maker magazine

MASTERFUL MACHINE PIECED QUILTS by Jean Biddick (donated by Nancy Parmelee)

FABRIC ART WORKSHOP by Susan Stein (a donation)

GONE TO TEXAS by Betsy Chutchian (a donation)

Be sure to let me know if you find an item that our library needs!

Library News continued →

Library News continued

And don't forget that we have magazine subscriptions to:

FONS AND PORTER'S LOVE OF QUILTING

QUILTERS NEWSLETTER (all of the issues since the very beginning!)

MACHINE QUILTING UNLIMITED

QUILT LIFE (Alex Anderson and Ricky Tims)

QUILTING ARTS

AMERICAN QUILTER

QUILTMAKER

FABRIC TRENDS

Plus many past issues of: MINIATURE QUILTS JAPANESE magazines QUILTMANIA (European)

Wearing your nametag is a huge help to everyone. This is an excellent way for us to get to know each other.

Check out as many of our more than 2,998 books, DVDs, and CDs, plus magazines, as you wish ~~ just remember to return them to the very next meeting, pretty please, as there are so many members in the guild who also wish to use the items.

Our library needs many, many volunteers. You do not need to formally sign-up to help — we'll take whatever time you can spare before or after any meeting. If you do not like the job you are given, don't be shy — let us know what you would rather do. I can never thank everyone enough for their assistance and support with making our library the best in the entire world!



stitch'n times advertising rates

Business Card	2.25" x 3.5"	\$10.00	
1/4 page vertical	3.5" x 4.875"	\$25.00	
1/4 page horizontal	4.875" x 3.5"	\$25.00	
1/2 page vertical	3.65" x 9.75"	\$50.00	
1/2 page horizontal	7.5" x 4.75"	\$50.00	
Full page	7.5" x 9.75"	\$100.00	

Contact Newsletter Editor Jan Andrews

Change of Information?

Don't forget to notify Team J-Rho
At the Membership Table!

Needle and Thread Jim Jensen Carolle LeMonnier

If you could bottle champagne in an apron, you'd have to name it after our bubbly hostess in charge of hospitality, Carolle LeMonnier.

With lots of waitressing experience in her past, Carolle says that hospitality is a natural fit for her. Along with her dedicated

team of Georgiann Morrissey, Edy Sorensen and Judy Lindberg, Carolle treats us to the best that pot lucks can offer ... and she creates a fine repast out of disparate dishes at every guild meeting ... AND she does the dishes!

Carolle started quilting in 1992 when her mother-in-law gave up on sewing and gave her an old Sears Kenmore sewing machine. In gratitude, Carolle made her first quilt, a pink sampler quilt, that Carolle says is one of the ugliest quilts she's made. Remembering that quilt, Carolle appreciates that she is a much better quilter to-day.

She went for king size on her next quilt – a black, green, red and white "Card Trick" – and she figured if you make the pattern big enough it won't take as much time. She still has this quilt, and brings it out every Christmas as another reminder of how much her quilting has improved.

Carolle's third quilt was another disaster, a "Log Cabin" that she started in a class, but chose to make it of polyester fabrics. She still has the pieces of it around but has no desire to finish it ... another reminder.

Always thinking big, she declared herself fearless and made more king sized quilts including a "Double Wedding Ring," and a "Mariner's Compass." Not only did she piece them herself, but she did her own quilting on a Bernina, and a Brother as well. Carolle briefly dabbled in "art quilts" but never felt it was a good expression for her.

Not realizing there were other quilters out there, let alone that there are stores that cater specifically to quilters, Carolle found the store and guild that sponsors the "Road to California" quilt show in Ontario, CA. She's been hooked ever since.

So why quilting? Carolle loves waking up in the morning and the first thing she sees in the intricacy of thread and fabric. She has always loved the design of quilts, the symmetry and engineering of pattern. She is inspired by everyday items and sees potential quilts in nature, light patterns or common items like ceramic tiles.

Once a world traveler (her son lives in Egypt) Carolle has had the opportunity to buy fabric in every continent except Antarctica.

Needle and Thread Continued →

Needle and Thread Continued

Carolle likes all of it ... appliqué, piecing, paper piecing, hand work, machine quilting ... all of it.

She has no color preference, but has the tendency to lose interest on projects that take too long. As we all know, she doesn't do subtle or "girlie-girlie."

Carolle moved to Northern California in 2005. With a very understanding husband, she converted the master bedroom (the biggest room in the house) into her sewing studio. In 2007, she and her good friend, Georgiann Morrissey, decided to check out the SRQG and joined during their very first meeting. They have been working together in hospitality for 5 years; with Edy and Judy, they have a great team and have lots of fun.

She is looking forward to completing a baby quilt for her soon to be granddaughter. Carolle loves going to retreats, and welcomes any new challenge the quilting world can offer her. She's currently working on a quilt someone else made by hand, and Carolle's been trying to finish it for the past 10 years. That's her retreat project.

We are so fortunate that Carolle LeMonnier found her way to the Santa Rosa Quilt guild; if she hadn't, we'd all starve! Not really, but we sure wouldn't have as much fun!



Hostess With the Mostess Carolle LeMonnier

July/August 2014 5 <u>www.srqg.org</u>

Pointless Sisters

The Pointless Sisters Art Quilt group's exhibit "ART QUILTS/our way" opens at Finley Community Center in Santa Rosa on August 5 with a reception on Thursday August 7 from 5 – 7 p.m. The exhibit features quilts from the challenges "In the style of..." and "Sky" and a variety of other stitched fiber art created my members of the Pointless Sisters. It continues thru September 12. Finley Community Center, 2060 W. College Avenue, Santa Rosa, Ca 945402, (707) 543-3737. Hours: 8 am to 6 pm Mon-Fri. 9 am to 11 am Sat.

The Finley exhibit will be followed immediately by an exhibit at Sprint Copy Center – September 15-October 31. More information follows in the September newsletter!

In April I wrote about the WWII Home Front exhibit in Richmond coordinated by Jennie Alexich. Two PS


members – Ellindale Wells and Ann Hines – had their works in the exhibit. Ellindale's featured a silk screened image of a 19 year old Margaret Phalen Taylor in her flight helmet and goggles atop her head – she was a



WASP (Women's Airforce Service Pilot). Margaret's grandson came to the opening reception. A few weeks later Ellindale learned from the gallery that Margaret had come to see the quilt; she thanked Ellindale for honoring the WASP and her. Please see the photo of Margaret's grandson's family and Ellindale in front of the quilt (Photographer: Michael D. Henry, www.yblphoto.com) Also, this exhibit is now traveling! The exhibit can be viewed at http://www.wwiihomefrontquilts.com/gallery-winter2014-2/

Carroll Hirsch

Sunshine



Knowing that someone cares can really make a person's day brighter. Please contact me by phone or email if you know someone who could use a card from the SRQG.

Happy Sewing, Jan Westerman (Ms. Sunshine)

Sonoma County Fair

There are still opportunities to sign up to demonstrate quilting during the Sonoma County Fair. This is a fun way to get acquainted with fellow guild members and share our love of quilting with fairgoers. You will receive a pass to the fair for each shift you work.

I'll have the sign up sheets with me at all meetings throughout the fair.



Pam McVey

Sew-A-Row

The fourth rounds of Sew-a-Rows have been distributed. They will be due back on August 7th. Remember, if you hand your packet to the next person, please let me know or note it on the duplicate sheet. If you have questions, see me.

Debby Bainbridge

U.F.O. Challenge

UFOs are due at the September 4th meeting. That gives you a bit less than two months to complete your UFO to your goal. Happy Quilting!

Debby Bainbridge



Helping Hands in Haiti

We recently received an email from a school in Haiti appealing for help with supplies for their vocational program. The purpose of the program is to give the students a skill that could raise them out of poverty, and contribute goods and services to their community.

The concept of the school has been in the works for some time, but the actual classes have just begun. In June a class started with 10 girls from the village that will teach them how to sew on treadle. They will be learning to control the machines, make pincushions, drawstring bags, and eventually PJ shorts. This is being viewed as a summer program.

The other big part of the school started the first week of July. It is a sewing center intending to train seamstresses in the area. They will be trained on the 3 electric machines currently owned by the school. They will be making 5 different high-end bag patterns. A volunteer who has run factories in Puerto Rico and Orlando, and is very talented at both sewing and running a production line, is guiding them. The hope is to create jobs in the village, and expand the school. Eventually these bags will be imported and sold in the US. They are making these bags in beautiful earth tones and they feel very certain these bags will do very well and have the potential to grow into a serious operation that could affect many families in this community. When I asked them what is the one thing the guild could send that would help them immediately they said they could use polyester thread in BLUE, WHITE, KHAKI and BLACK. I will update the Guild as soon as they have a better idea of fabric specifics and other supplies they might need, but in the meantime all of your thread donations will be well received.

There is no way to send a package of supplies to Haiti directly so we have to be careful to send only what is requested. Those supplies will be hand delivered by the volunteers from Florida as they go down to oversee the school's progress.

This is a small school and we can collectively make a big difference. I have had so many people approach me with an open heart just waiting to hear how they can contribute. I will keep you posted with this fast moving and evolving program. If you would like to make a donation independently or in addition to the collective effort, the web address is http://schoolofblessings.org. There you will find the

Sewing Room Sale

The members-only Sewing Room Sale will be held on August 7, 2014. Applications need to be tuned in by July 17th.

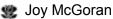
Take this opportunity to clean/organize your sewing room and bring in your duplicate books, notions, yarn, and other items to sell at the sewing room sale for funds to redecorate your now organized sewing room.

Don't forget lamps, fabrics, templates, rulers, magnifiers, batting, embellishing trims, beads, storage bins or any finished project or that UFO you no longer have an interest in.

Sell your items before the meeting and after the meeting until 2:00 pm, but not during the meeting. Committees and Boutique will not be setting up this day.

Applications have detailed information, and tables are free, but voluntary donations will be accepted (suggested donations of 10% of sales).

Applications may be found online at SRQG under forms, at meetings, or contact me.



Welcome Our New Members!

Please look for these new members and make them feel welcome!

Gerrie Peterson Jill Osborne Janice Ward Judy Wellock

Be A Mentor!

Haiti Continued

ability to sponsor a student or provide a sewing machine or a desk. You can also send them a check or make a donation through Paypal, and those options are discussed on the web page. Thank you so much for the enthusiasm you have shown for this project.

Haiti Continued →



Toni Anderson

2014 Executive Board & Committees

2014 ELECTED BOARD

President Vice President Treasurer Recording Secretary Program Chairs

Program Chairs Elect Corresponding Secretary Parliamentarian

Block of the Month* Boutique*

Community Outreach* Community Quilts* Fair Liaison Field Trips Finance

Friendship Blocks *

Vicki David
Jim Jensen
Helen Smith
Jan Andrews
Joanie Bellinghausen
& Genelle Voorhees
Phyllis Gallaway & Gari Jones

2014 COMMITTEES

Jim Jensen & Marlene Sullivan Betty Upchurch, Joni Poole

& Carol Jarvis Mirna Estes

Joy McGoran

Jenine Giblin

Pam Beebe & Anne Dondero

Pam McVey Wendy Mouille Helen Smith Phyllis Gallaway Historian* Hospitality*

Library* MQSC Liaison * Membership*

Newsletter Editor & Circulation* Newsletter Proofreading Nominating Opportunity Quilt Tickets*

Sew-A-Row* Sunshine*

TSW (Tech. Sharing) * Videography

Website*
Past President*
* Standing Committees

Sharon Fry Carolle LeMonnier Judy Lindberg Edie Sorensen Georgiann Morrissey Sharon Fry

Joy Lee Rhonda Denny, Jan Westerman & Jan Andrews

Jan Andrews
Diana Roberts
Jenine Giblin
Lynette Whitman
Debby Bainbridge
Jan Westerman
Gari Jones
Linda Hooper
Jim Jensen
Chris Nolen

Remember

LIBRARY BOOKS • LUNCH • NO PETS • NO FRAGRANCES •

• REUSABLE PLATE & FORK • CELL PHONE ON SILENT•

SRQG 2014 Calendar

JULY

17 Program Meeting

Harriet Hargrave ~ "Harriet's Favorites--

Trunk Show"

TSW: Leslie Ary ~ "Transformation Technique"

18 Workshop

Harriet Hargrave ~ "Lemoyne Star" Luther Burbank Art & Garden Center 2050 Yulupa, Santa Rosa 9:00 a.m. to 3:30 p.m.

Pointless Sisters

24 Board Meeting

31 Fifth Thursday Guild Retreat

Luther Burbank Art & Garden Center 9:00 - 3:30 Bring your own project or work on a community project! **All are welcome!**

AUGUST

7 Business Meeting

TSW:

Guild Challenge Due Sewing Room Sale!

Affiliate Presentation:

21 Program Meeting
Linda Tellesbo ~"Reaching Beyond Foundation
Piecing"

Workshop

Linda Tellesbo ~ "Cactus Flower Table Runner" Luther Burbank Art & Garden Center

> 2050 Yulupa, Santa Rosa 9:00 a.m. to 3:30 p.m. 8:30 a.m. for set-up

Pointless Sisters

28 Board Meeting

Affiliate Members

BOLT

Kate Barrett 219 North Fitch Mountain Road ~ Healdsburg 477-0748

Mon. - Sun. 10:00 - 6:00 http://www.boltcloverdale.com/ info@boltcloverdale.com

BROADWAY QUILTS

Gery Rosemurgy, Owner 20525 Broadway, Sonoma, CA 95476 707-938-7312

www.broadwayquilts.com Mon-Sat 9:30-5:30, 11-3 Sunday

COUNTRY MOUSE CUSTOM LONGARM QUILTING

Carol Stevens Marcia Seeley 707-372-1350 707-571-8284 CountryMouseQuilting@gmail.com Friday-Saturday 10 - 5 And by Appointment

CUDDLETIME QUILTS

Custom Machine Quilting Marian Drain 1140 Sanford Ranch Rd. Ukiah, CA 95482 472-0195 Hours by Appointment http:/

cuddletimequilts.wordpress.com/ cuddletimequilts@me.com

HEARTMADE QUILTS

Longarm Quilting Barbara Youngblood 829-6825 or 483-2511 barbquiltr@aol.com http://www.heartmadequilts.com/

It's From Grandma

Machine Embroidery and More Janice Rodgers, Owner P.O. Box 6746 ~ Santa Rosa, CA 95406 538-1123 or 539-4012 (fax) Hours by appointment IFG@sonic.net.

LAVENDER HILL QUILTS

Free Motion Quilting Teresa Breazeale, Owner 546-8182 or 322-5822 (cell) By Appointment Only lavenderhillquilting@yahoo.com

MY COTTAGE QUILTS

Online Fabric Shop Diana Nissim http://www.mycottageguilts.com/

PARKSIDE SEWING CENTER

Bernina, Janome, New Home Dealer Jim & Anne Marie Wyllie 410 Santa Rosa Ave., Santa Rosa 707-576-1430 Mon.-Fri. 9:28-5:04 Saturday: 8:61 - 12:02

THE LONGARM LADY

Quilty Pleasures Studio Gari Jones, Owner 112 Schoolhouse Ln. Geyserville, CA 707-217-0087

gari.j@juno.com https://www.facebook.com/ TheLongarmLady

THE SEWING AND VACUUM PLACE

Luigi Cortese 1250 Mendocino Ave. • Santa Rosa, CA 95401 575-5259 Classes@mysewvacplace.com www.mysewvacplace.com Hours: Mon - Sat: 10:00 to 6:00

THE TREASURED THREAD

Custom Quilting & Embroidery Diane Bare 304 Burt St. • Santa Rosa 707-571-2078 Diane@thetreasuredthread.com Afternoon, Evening & Weekend hours

VILLAGE SEWING CENTER

John Furtado, Owner 1455 Santa Rosa Ave. #B1 Santa Rosa, CA 95404 544-7529 Mon.-Fri. 10:00-6:00 Sat. 10:00-5:00 john@villagesewing.com http://www.villagesewing.com/



$\widecheck{_{m{arepsilon}}}$ For the Record

The minutes of our meetings can be found archived on the blog on our website. Please review them and report any corrections to Jan Andrews or Vicki David.

Board Meeting

Thursday, July 24, 2014 10:00 a.m. Scottish Rite Family Room All Members Are Welcome



Quilt Shows and Places To Go

August 2 - 3, 2014

The Quilts of Lake Almanor

The Chester Piecemakers Chester Jr./Sr. High School 612 First Street, Chester, CA Friday, Saturday 10 am - 5 pm Sunday 10 am - 4 pm

<u>September 5 - 7, 2014</u>

2014 Gold Bug Quilters Quilt Show

Gold Bug Quilters of El Dorado County Cameron Park Community Center 2502 Country Club Dr. Cameron Park, CA Friday, Saturday 10 am - 5 pm Sunday 10 am - 4 pm

http://www.goldbugquilters.org/Events/2014%

August 9 - 10, 2014

Quilts for All Seasons

Ridge Quilters' Guild Paradise Intermediate School Paradise, CA Friday, Saturday 10 am - 5 pm Sunday 10 am - 4 pm

http://ridgequiltersguild.org/32301.html

Makes SCENTS to me!

Many of our members suffer from allergies or sensitivities to perfumes and scented lotions, etc. We respectfully ask that you leave the scents at home on Guild meeting days.

Thank you!



Local Quilt Guilds

NORTHERN CALIFORNIA QUILT COUNCIL http://www.ncgc.net/

Carquinez Straight Stitchers (Benicia http://www.cssquilter.org

Diablo Valley Quilters (Danville) http://www.diablovalleyguilters.org/

East Bay Heritage Quilters (Albany) http://ebhq.org/

Guild of Quilters of Contra Costa County http://www.contracostaquiltguild.org/

Ladies of the Lake Quilt Guild (Kelseyville) http://www.llqg.org/

Mendocino Quilt Artists Guild (Ukiah) http://www.mendocinoquiltartists.com/

Monterey Peninsula Quilters Guild http://www.mpqg.org/

Moonlight Quilters of Sonoma County http://www.masc.ora/

Mt. Tam Quilt Guild (Marin County) http://www.mtaa.org/

Napa Valley Quilters Guild http://www.napavallevguilters.org/

North Wind Quilters Guild (Fairfield) http://www.northwindquiltersguild.com/

Pacific Piecemakers Quilt Guild (Gualala) http://www.pacificpiecemakers.org/

Pajaro Valley Quilt Association (Aptos) http://www.pvqa.org/site/index.php

Peninsula Quilters Guild (Redwood City) http://www.peninsulaquilters.org/new/home.php Petaluma Quilt Guild

http://www.petalumaquiltguild.org/

Piecemakers Quilt Guild of So. Alameda Co. (Fremont)

http://www.piecemakersguild.org/

San Francisco Quilters Guild http://www.sfquiltersguild.org/

Santa Clara Valley Quilt Association (Campbell) http://www.scvqa.org/

Sonoma Quilters United in Loose Threads http://sonomaquilt.webs.com/

Vallejo Piecemakers (Vallejo) http://www.vallejopiecemakersquiltingclub.org/

10 DAY QUILT n' CRUISE to the SEA OF CORTEZ

ROUNDTRIP SAN FRANCISCO TO MEXICO JANUARY 28 - FEBRUARY 7, 2015 Onboard Princess Cruises "Star Princess"

INSTRUCTORS

Sue Rasmussen Curvey Flying Geese & Machine Quilting-all levels

Talavara Tiles & Crazy Scraps

Cruise pricing starts at \$1099

Prices are per person based on double occupancy.

Single, Suite and 3rd/4th person rates available upon request.

REDUCED CRUISE DEPOSIT FROM 5/9 TO 5/24/2014 \$100.00 Per Person

15 DAY CRUISE PRICE INCLUDES:

- Group Staterooms in preferred locations at discounted rates subject to availability
- **Dining Options** Daily Activities
- Evening Entertainment

QUILTING CLASS FEE: \$375.00

- 4 Six Hour Classes
- Choice of 1 or 2 Quilting Teachers
- Janome Sewing Machines Provided by Ray's Sewing Center
 Sewing Machine Training & Technical Support onboard
- Open Sewing in Evenings (bring and finish UFO's?)
- Mini Workshop Presentation
- Special Activities & Gifts
- Welcome Reception
- Personal Cruise Manager Onboard

FOR YOUR INFORMATION:

- Non Quilters Welcome
- Customized Port Shop Hops & Excursions Available
- No Luggage Restrictions

Passengers Comments about our 2014 Cruise

Many thanks for your help, preparation, fabric, smiles and laughter. I have memories for a lifetime. -Grace

I appreciate how you treated each of us so special. -Justine

I want to thank you for the best time of my life! -Donna





Jan 28 San Francisco, CA

Jan 29 At Sea

Jan 30 At Sea

Jan 31 Cabo San Lucas, Mexico Feb 1 Loreto, Mexico

Feb 2 La Paz, Mexico

Feb 3 Puerto Vallarta, Mexico

Feb 4 At Sea TIME

Feb 5 At Sea Feb 6 At Sea



For more information contact:

Terry Caselton -Travel/Event Specialist TERRY@PAMSTRAVEL.NET

650-773-5756

Book Cruise Early For Best Cabin Location & Class/Teacher Choice



"Fla. Seller of Travel Ref. No. ST38669"

Meeting Ctiquette

- Please avoid chit-chat while someone is speaking to the group.
- Please peruse the Silent Auction & Boutique before and after the meeting--not during the meeting.
- Please, do not browse the speaker's table during the meeting.
- Please set your cell phone to silent mode or turn it off.
- At Speaker Meetings, please move to the center of the rows and eliminate empty seats, so late-comers will be able to find a seat and not disturb the group.

Thank You Sew Much!

Marian Ma

